## भारतीय प्रबंध संस्थान शिलाँग Indian Institute of Management, Shillong

Dr. APJ Abdul Kalam Centre for Policy Research and Analysis



Infographics: October 2021

16th October 2021

# **World Food Day**

Theme of World Food Day 2021

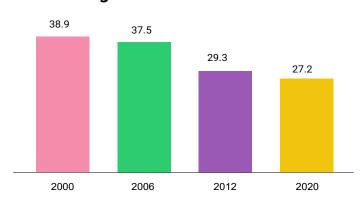
"Our actions are our future- Better production, better nutrition, a better environment and a better life"

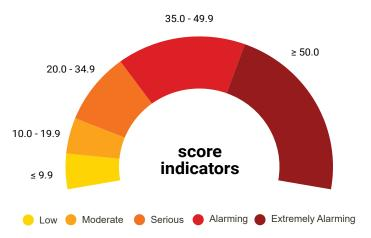
(by Food and Agriculture Organization of the United Nations)



This day aims at **tackling global hunger** and striving to eradicate hunger across the world.

#### **Global Hunger Index Score Trend for India**



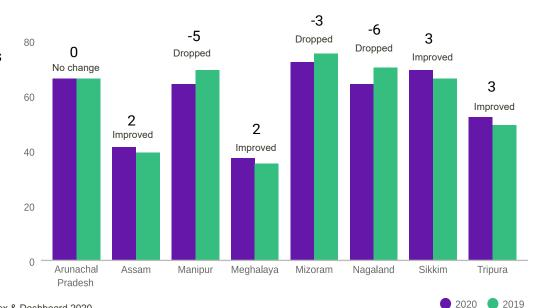


Source: published by Concern Worldwide and Welthungerhilfe, 2020

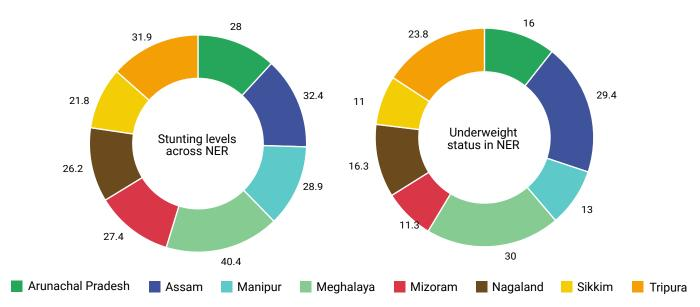
### Performance score of NER states against eradication of Hunger

#### \*Score indicators

Achiever	100	
Front Runner	65 -99	
Performer	50 - 64	
Aspirant	0 - 49	



### Percentage of children (under 5 years) who are underweight and stunted in NER



Source: NITI Aayog's SDG India Index & Dashboard 2020

State	"One Nation One Ration Card' (ONORC) under the National Food Security Act, 2013 (NFSA)	Production of foodgrains in North East India (2019-2020)	State wise no. of registered and unincorporated food processing units in NER of India		Approved Mega Food Parks (*Operational)
	Number of NFSA Beneficiaries Covered under ONORC up to December 2020 (in Crore)	Production in '000 Tonne	Number of Registered Units as per Annual Survey of Industries 2017-18	Number of Unincorporated Enterprises Manufacturing Food and Beverages as per 73rd Round Survey of NSSO, 2015-16	
Arunachal Pradesh	0.8	373.19	29	145	1
Assam	2.5	5236.4	1470	65997	1*
Manipur	0.23	421.38	27	6038	1
Meghalaya	0.21	360.82	27	3268	1
Mizoram	0.07	76.46	0	1538	1*
Nagaland	0.12	565.42	21	3642	1
Sikkim	0.04	92.09	20	101	0
Tripura	0.24	853.31	102	13998	1
NER	4.21	7979.07	1696	94727	7
India	69.09	297504.46	40160	2459929	42
	Source: Ministry of Consumer Affairs, Food & Public Distribution (Posted On: 02 FEB 2021 7:55PM by PIB Delhi)	Source: Ministry of Agriculture & Farmers Welfare, Govt. of India (on 2476)	Source: Annual Report 2020-21, Ministry of Food Processing Industries, Government of India		